DARE Disability Access Route to Education

Handbook 2021

Guiding you through your DARE application

DARE DISABILITY ACCESS POUTE TO EDUCATION HEAR HIGHER ACCESS ROUTE

accesscollege.ie

DARE Application Timeline

From November 2020	•0	 CAO applications open from 5 November 2020 at 12 noon. 1. Review the DARE Handbook with your parent(s)/guardian(s). 2. Make a CAO application at www.cao.ie. 3. Fill in the online Supplementary Information Form (SIF) at www.cao.ie. 4. Complete your Educational Impact Statement with your school. 5. Gather your Evidence of Disability documentation.
By 1 February 2021	• - 0	Apply to CAO by 17:15 on 1 February.
By 1 March 2021	•-0	You must indicate your wish to be considered for DARE by ticking 'Yes' to Question 1 and complete Section A (Questions 1-5) of the Supplementary Information Form (SIF) on www.cao.ie.
By 15 March 2021	•0	 You must return the completed, signed AND stamped 1. Educational Impact Statement (Section B) 2. Evidence of Disability (Section C) or other evidence of Disability to the CAO, Tower House, Eglinton Street, Galway by 17:15. Make sure your documents are clear and can be easily read. Please number each page and write your CAO application number, name and the date on the front of each page. Faxed/ emailed documents are not accepted.
April – June 2021	•-0	Assessment of DARE applications.
In late June 2021	•-0	You will be notified of the outcome of your DARE application. DARE Review and Appeals Application.
Early August 2021	• - 0	Applicants will be notified of the outcome of the Review and Appeals application.
August 2021	•-0	Leaving Certificate Exam Results. Eligible DARE applicants compete for reduced points places. CAO Offers to eligible DARE applicants. Course offers are made and should be accepted through the CAO.
Late August / Early Sept. 2021	•-0	Attend Orientation and register with Disability Support Services.

Colleges that take part in DARE

Institution	Telephone	Email	Website
National College of Ireland	(01) 659 9269	dare@ncirl.ie	www.ncirl.ie
University of Limerick	(061) 234 847	dare@ul.ie	www.ul.ie/disabilityservices
Athlone Institute of Technology	(090) 646 8142	dare@ait.ie	www.ait.ie
Cork Institute of Technology	(021) 433 5138	dare@cit.ie	www.cit.ie/dare
Dublin City University	(01) 700 5927	dare@dcu.ie	www.dcu.ie/disability
Dun Laoghaire Institute of Art, Design and Technology	(01) 239 4895	dare@iadt.ie	www.iadt.ie/services/ institute-student-services/ disability-support-services
Dundalk Institute of Technology	(042) 937 0237	dare@dkit.ie	www.dkit.ie/dkit-life/ student-supports/
Galway Mayo Institute of Technology	(091) 742 392	dare@gmit.ie	www.gmit.ie/access-and- disability
Institute of Technology, Carlow	(059) 917 5603	dare@itcarlow.ie	www.itcarlow.ie/access
Institute of Technology, Sligo	(071) 913 7355	dare@itsligo.ie	www.itsligo.ie
Institute of Technology, Tralee	(066) 714 5636	dare@ittralee.ie	www.ittralee.ie
Letterkenny Institute of Technology	(074) 918 6172	dare@lyit.ie	www.lyit.ie
Limerick Institute of Technology	(061) 293 112	dare@lit.ie	www.lit.ie
Marino Institute of Education	(01) 805 7752	access@mie.ie	www.mie.ie/access
Mary Immaculate College	(061) 204 927	dare@mic.ul.ie	www.mic.ul.ie
Maynooth University	(01) 708 4600	dare@mu.ie	www.maynoothuniversity.ie/ access-office
NUI Galway	(091) 495 804	dare@nuigalway.ie	www.nuigalway.ie/disability/ student-entry-routes/dare/
Pontifical University, Maynooth	(01) 708 4600	admissions@ spcm.ie	www.maynoothcollege.ie/ dare-scheme
Royal College of Surgeons in Ireland	(01) 402 2228	dare@rcsi.ie	www.rcsi.ie/study
St. Angela's College, Sligo	(071) 919 5515	dare@stangelas. nuigalway.ie	www.stangelas.nuigalway.ie
Technological University Dublin	(01) 885 1014	dare@tudublin.ie	www.tudublin.ie/dare
Trinity College Dublin	(01) 896 1968	dare@tcd.ie	www.tcd.ie
University College Cork	(021) 490 4848	dare@ucc.ie	www.ucc.ie/dss
University College Dublin	(01) 716 7123	dare@ucd.ie	www.ucd.ie/all
Waterford Institute of Technology	(051) 302871	dare@wit.ie	www.wit.ie

Contents

DARE Application Timeline 2021 i
Colleges that take part in DAREii
Introduction to DARE1
What is DARE? 1
Who can apply to DARE? 1
What types of disabilities does DARE consider?1
What are the benefits of making a DARE application?2
Is DARE for me?
Essential DARE Application Information4
Section A – Supplementary Information Form5
Section B – Educational Impact Statement 12
Meeting DARE's Educational Impact criteria14
Section C – Providing Evidence of Disability Documentation 16
Guide to providing evidence of your disability18
Next Steps in the Application Process21
DARE Terms and Conditions of Application23
Other Useful Resources24
Key Dates

Introduction to DARE

What is DARE?

DARE is a third level alternative admissions scheme for school-leavers whose disabilities have had a negative impact on their second level education.

DARE offers reduced points places to school leavers who, as a result of having a disability, have experienced additional educational challenges in second level education.

Who can apply to DARE?

DARE is for school leavers under the age of 23 as of 1 January 2021 with a disability, who have been educationally impacted as a result of that disability. Applicants to DARE can present with an Irish Leaving Certificate, A-Levels and/ or other EU qualifications.

What types of disabilities does DARE consider?

- Attention Deficit Disorder (ADD)/ Attention Deficit Hyperactivity Disorder (ADHD)
- Autistic Spectrum Disorder (including Asperger's Syndrome)
- Blind/ Vision Impaired
- Deaf/ Hard of Hearing
- Developmental Co-ordination Disorder (DCD) Dyspraxia
- Mental Health Condition
- Neurological Condition (including Brain Injury and Epilepsy)
- Physical Disability
- Significant Ongoing Illness
- Speech and Language Communication Disorder
- Specific Learning Difficulty (including Dyslexia and Dyscalculia)

Prioritisation of Eligible DARE Applicants with a Physical or Sensory Disability

Research has identified that students with physical and sensory (blind/ vision impaired or deaf/ hard of hearing) disabilities are particularly underrepresented in higher education in Ireland relative to all students with disabilities. In order to increase the numbers of DARE students with physical and sensory disabilities being admitted to higher education, the DARE colleges have agreed to prioritise these two groups when allocating reduced points places.

Important Information

Mature applicants and applicants applying on the basis of Further Education and Training (FET) results have different admission routes. You can get further information on these routes from college and university websites.

What are the benefits of making a DARE application?

If you apply to DARE and meet the application criteria (that is, are deemed eligible for DARE) you may be offered a place even if you do not have enough Leaving Certificate points for your preferred course. Each participating college and university has a reserved number of places to offer eligible DARE applicants at lower Leaving Certificate points.

How do Reduced Points Work?

An example of a reduced points offer would be where the Leaving Certificate points for a particular course is 366 points. An eligible DARE applicant could be offered a place with a lower points score, e.g. 356 points. This applicant would also, like all other applicants applying to college, need to meet the minimum entry requirements and any specific programme requirements before being considered for a DARE reduced points offer. The reduction in points for DARE places can vary every year. The amount of points a particular course is reduced by is dependent on a number of factors, such as:

- The overall number of places on the course,
- The number of reserved DARE places on the course,
- The number of DARE eligible applicants competing for these reserved places.

Higher Education Access Route (HEAR)

HEAR is a third level alternative admissions scheme which offers places on reduced points and extra college support to school leavers who are resident in the Republic of Ireland and are under represented at Higher Education due to their socio-economic circumstances. You should apply to both HEAR and DARE if they are relevant to you. For more information see **www.accesscollege.ie**.

Can I apply to DARE and HEAR?

If I am eligible for both DARE & HEAR:

Research has shown that students with disabilities from disadvantaged backgrounds face the greatest obstacles when it comes to progression to higher education. In order to increase the numbers of students in higher education, facing this 'double disadvantage', colleges participating in DARE and HEAR have agreed to prioritise this group when allocating reduced points places.

Is DARE for me?

To be eligible for DARE you must meet both the DARE Educational Impact criteria and DARE Evidence of Disability criteria.



Meeting DARE's Educational Impact criteria

Has your disability/ condition impacted you in a combination of the following indicators:

- 1. Have you received intervention or supports in post-primary school?
- 2. Has it impacted on your attendance or regularly disrupted your school day?
- 3. Has it affected your school experience and wellbeing?
- 4. Has it impacted on your learning or exam results?
- 5. Has it caused any other educational impact?
- 6. **Required for applicants with a Specific Learning Difficulty:** is it severely impacting on your literacy or numeracy skills?

Applicants with a Specific Learning Difficulty must meet Indicator 6 plus one other indicator.

All other applicants must meet any combination of two indicators from Indicators 1 to 5.

Please see pages 12-15 of this handbook to view what documentation you are required to submit.

Meeting DARE's Evidence of Disability Criteria

DARE has specific requirements for the evidence of disability documentation for each type of disability or condition. Please see pages 16-19 of this handbook to view what documentation you are required to submit.

Detailed information on the evidence of disability criteria which are used to assess your evidence of disability documentation is available under the Providing Evidence of Your Disability Section on **www.accesscollege.ie/dare**.

Essential DARE Application Information

How do I apply to DARE?

To apply to DARE you must agree to the DARE Terms and Conditions (see page 23). Applicants applying to DARE must:

- 1. Be under the age of 23 as of 1 January 2021.
- 2. Apply to the CAO by 17:15 on 1 February 2021.
- No later than 17:15 on 1 March 2021, disclose your disability and/ or specific learning difficulty in your CAO application and fully and correctly complete Section A of the Supplementary Information Form (SIF). To apply to DARE, you must answer YES to Question 1 ('Do you wish to be considered for DARE?') on Section A of the fully completed SIF by 17:15 on 1 March 2021.
- 4. Download Section B Educational Impact Statement (EIS) and have your school complete the form. Return the EIS to CAO to arrive by **17:15 on 15 March 2021**.
- 5. Download Section C Evidence of Disability, and have it completed by the appropriate medical professional (only if you do not already have a report verifying your disability which meets the DARE criteria). Return it to CAO to arrive by **17:15 on 15 March 2021**.
- 6. Applicants with a specific learning difficulty are asked to provide a full psychological assessment of any age completed by an appropriately qualified psychologist instead of the Section C Evidence of Disability form. This report must be accompanied by attainment scores from tests administered by your school and/ or an appropriately qualified psychologist.

Important Instructions

- Get assistance from your parents/ guardians and use this handbook to help you complete your DARE application.
- Send Section B Educational Impact Statement and Section C Evidence of Disability documents to the CAO, Tower House, Eglinton Street, Galway by 15 March 2021.

Section A

Supplementary Information Form (SIF)

Deadline 1 March 2021

Section A should only take 5 minutes to complete online. There are five questions.

Applicant Information

Section A is filled out by you, the applicant, and asks for information on your disability, the supports you received in second level and how your disability impacted on your education. Section A must be completed by **1 March 2021**.

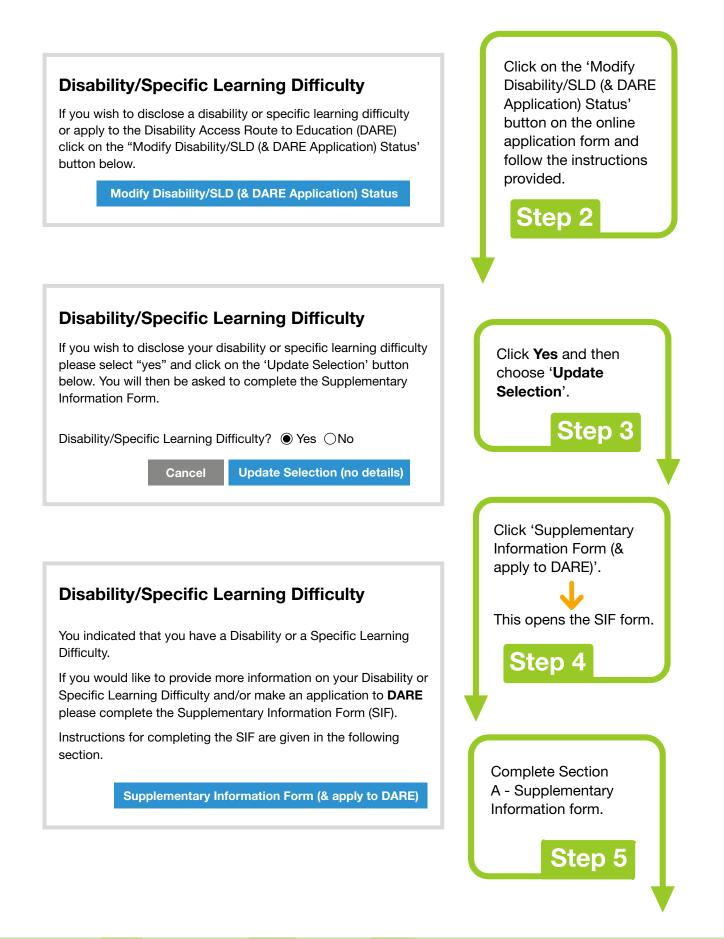
Steps to Apply to DARE on the Supplementary Information Form

Use the graphics of the CAO application form below as a guide to access the SIF form and apply for DARE.

The demo CAO application is available on the Student Resources Section of www.cao.ie (**www.cao.ie**/?page=demo).

2021 My Application Log-in

Tuesday, 6 February 2018 14 HEI contact details Downloads	2021 My Application Log-in	Log into your CAO application and
Points Calculator Important Dates Student Resources Access Routes DARE / HEAR Restrictions Mature Applicants Information for Parents Information for	Please enter your distalls below: CAO Application No. Brogit CAO Number binst: Date of Birth and mm - 2 Account Password Enter Password Enter Password	scroll down until you reach the Disability/Specific Learning Difficulty section.
Schools Media and Statistics About CAO Useful Links FAQ	Leg In + If you wish to apply to CAO and have yet to receive a 2021 application number, click on the button 'Apply' from the menu to start your application.	Step 1



Section A Applicant Information

Supplementary Admissions Routes

Q.1 Do you wish to be considered for DARE? \odot Yes \bigcirc No

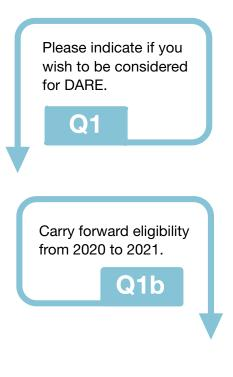
To be eligible for DARE, your disability must have had a negative impact on your second level education. For further information on DARE Eligibility Criteria please see accesscollege.ie

By clicking yes, I confirm that I have read and I accept the terms and conditions as outlined below. I consent to the use of my data as detailed in the terms and conditions.

Q.1(b) DARE Eligibility Carry Forward

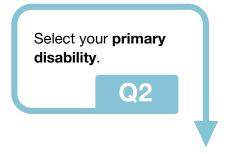
If you applied to CAO in 2020 and you were deemed eligible for DARE in 2020, please enter your 2020 CAO application number in this box.

2020 CAO Application Number:



Q.2 Please indicate your primary disability/specific learning difficulty:

- O Attention Deficit Disorder (ADD)/ Attention Deficit Hyperactivity Disorder (ADHD)
- O Autistic Spectrum Disorder (including Asperger's Syndrome)
- O Blind/ Vision Impaired
- O Deaf/ Hard of Hearing
- O Developmental Co-ordination Disorder (DCD) Dyspraxia
- O Mental Health Condition
- O Neurological Condition (including Brain Injury and Epilepsy)
- O Physical Disability
- O Significant Ongoing Illness
- O Speech and Language Communication Disorder
- O Specific Learning Difficulty (including Dyslexia & Dyscalculia)



Q.3 Do you have any other disabilities/specific learning difficulties? \bigcirc Yes \bigcirc No

Q.4 Please list the supports you received in 2nd level. Please also list the supports you may require in 3rd level.

Support Type	Supports actually received at second level	Supports required at third level
Accessible Accommodation	Yes O No ⊙	Yes O No 🖸
Alternative Print Format	Yes O No 💿	Yes O No ⊙
Assistive Technology	Yes O No ⊙	Yes O No ⊙
Campus Orientation	Yes O No ⊙	Yes O No ⊙
Counselling	Yes O No O	Yes O No ⊙
Dyslexia Support	Yes O No 👁	Yes O No 💿
Examination Support	Yes O No 💿	Yes O No ⊙
Learning Support	Yes O No ⊙	Yes O No ⊙
Note-taker	Yes O No ⊙	Yes O No ⊙
Personal Assistant	Yes O No 👁	Yes O No 💿
Sign Language Interpreter	Yes O No 💿	Yes O No ⊙
Transport	Yes O No ⊙	Yes O No ⊙
Wheelchair Access	Yes O No ⊙	Yes O No ⊙
Other(s) please specify below	v:	
	Yes O No 👁	Yes O No ⊙

Select supports you have received or may require.

Q4

Select any other

Q3

disabilities.

Q.5 The Personal Statement outlines, from your point of view, the impact of your disability or specific learning difficulty on your education.

Click on the Save buttons as you complete the form.

Complete your

Q5

Personal Statement.

Question 1

Do you wish to be considered for DARE?

Ticking Yes, that you want to be considered for DARE, also means that you have read and accept the DARE Terms and Conditions (see page 23). You also consent to the use of your data as detailed in the terms and conditions. If you select No to Question 1, your application will not be considered for DARE even if you submit supporting documents. You may still avail of disability supports in college should you be admitted.

Question 1(b)

Carrying forward DARE eligibility from 2020 to 2021

Please only complete this section if you applied to AND were eligible for DARE last year.

Eligibility for DARE carries forward for ONE year provided that you:

- Apply to CAO by 17.15 on **1 February 2021**,
- No later than 17:15 on 1 March 2021, disclose your disability and/ or specific learning difficulty in your CAO application and fully and correctly complete Section A of the Supplementary Information Form (SIF). You must answer YES to Question 1 ('Do you wish to be considered for DARE?') on Section A of the fully completed SIF by 17:15 on 1 March 2021,
- Supply your correct 2020 CAO number under Question 1(b).

The outcome of your 2020 DARE application was communicated to you by email in June 2020. If you applied to CAO in 2020 and you were deemed eligible for DARE in 2020, then your DARE eligibility can be carried forward to your 2021 application. You must enter your correct 2020 CAO number in the box provided. You are still required to complete all relevant sections of the 2021 SIF form (Section A), however you do not need to supply the Educational Impact Statement (Section B) or Evidence of Disability (Section C) as part of your application. You can contact the CAO helpdesk if you require information about your 2020 DARE eligibility.

Question 2

Your Primary Disability

Question 2 asks you to indicate your primary disability. If you have more than one disability, you should consider your primary disability as the one which has had the greatest impact on your educational experience. You can only tick one primary disability.

Question 3

Your Other Disabilities

Question 3 asks you to indicate if you have any other disabilities. This is important as all of your disabilities can be assessed for eligibility under DARE in the event that you supply the correct documentation for each one. For this question, you can tick more than one disability.

Question 4

Supports

Question 4 asks you to list the supports you received in second level and those you may require in third level. Please only tick the supports you actually received in second level and those you feel are necessary in third level.

Question 5

Personal Statement

This is an opportunity for you to tell us about your experience of being in school and the challenges you faced. This can include (but is not restricted to) your examination performance, access to texts/ materials, memory/concentration issues, meeting deadlines, attendance, engagement with extracurricular activities and/or the supports you needed for the educational impact of your disability.

What is my personal statement used for?

The personal statement is primarily used by the Disability Support Staff in the colleges to help determine what supports you may need in college. It can also be used by DARE to compliment the information you and your school provide as part of the EIS.

Important Instructions

- Question 1 is very important as you must tick Yes and click the Submit Button before 17:15 on 1 March 2021 to be considered for DARE.
- Ensure that you click on the '**SUBMIT**' button when you have finished completing your DARE application form.
- If you have saved your DARE application form, don't forget to SUBMIT it by 1 March 2021.
- To confirm you have completed your online application correctly (Questions 1-5),
 - Go to www.cao.ie
 - Click on My Application
 - Enter your login details
 - Check the information you have entered
 - You can make changes to your DARE application until 17:15 on 1 March 2021.
- If you are unable to complete the online CAO Application form you can contact the CAO directly to request a paper application form by clicking on the 'Contact Us' button at www.cao.ie. Alternatively, you can call the helpdesk at 091-509800.
- For applicants carrying forward DARE eligibility, You must tick the 'Terms & Conditions' box to confirm that all the information you provided is correct and that you undertake to comply with the regulations of the CAO. You must press 'SUBMIT' to complete your eligibility carry forward application.

Personal Statement Tips

- You may use bullet points.
- Write your personal statement and save in a Word/text document. You can then copy the text into Q5 online.
- You can keep the statement short.



Section B Educational Impact Statement (EIS)



The Educational Impact Statement (EIS) allows you and your school to provide details of how your disability has impacted on your second level experience. The Educational Impact Statement is used to determine if you meet DARE criteria for educational impact of your disability. The Educational Impact Statement also helps to determine appropriate supports at third level.

The appropriate teacher in your school should complete the EIS checklist with you. Your response to each of these questions should act as a guide for the teacher in deciding what information they may need to gather to complete the rest of the EIS. The person completing this form should be familiar with the impact of your disability on your academic performance and participation at second level.

You must have a PDF viewer installed on your computer before you can use a PDF form. The form can be completed by your school on a PC/Laptop and/or can be printed off and handwritten.

Completing the Educational Impact Statement (EIS)

This section needs to be co-ordinated by either your:

- Guidance Counsellor
- Learning Support Teacher
- Year Head
- Visiting Teacher (for applicants who are blind/ vision impaired or deaf/ hard of hearing)
- Deputy School Principal
- School Principal

It is important to note that it is unlikely that all 6 sections of the EIS will be relevant to you. Depending on the type of disability and how that disability has impacted on your individual educational experience, certain sections may be relevant and others may not.

The teacher completing the form may have to consult with other teachers in the school so that they can accurately answer the questions on the impact of your disability.

If you are being home-schooled, please see the Frequently Asked Questions section on www.accesscollege.ie for more information about what you need to submit.

Educational Impact Statement (EIS) Checklist

This should be completed by the appropriate teacher in your school in consultation with you. This outlines, from your point of view, the impact of your disability on your education. Your response to each of the six statements should act as a guide for your teacher in deciding what information may need to be gathered to complete the rest of the form.

EIS Checklist		
Please ask the applicant: Has your educational experience been affected by condition in any of the following ways? Record their response to each of the	, ,	/
1. I needed and received supports in school or exam accommodations.	Yes O	No O
2. My school or class attendance has been disrupted.	Yes O	No O
3. It has impacted on my overall experience of school.	Yes O	No O
4. It has impacted on my school exam results and learning.	Yes O	No O
5. I have experienced other educational impacts not listed above.	Yes O	No O
6. I have a specific learning difficulty and my literacy and/or numeracy abilities have been impacted on.	Yes O	No O

Steps for completing the Educational Impact Statement (EIS)

- You or your teacher should download the Educational Impact Statement from www.accesscollege.ie or www.cao.ie. It is also available to download from your CAO application, under Section B of the online Supplementary Information Form.
- Your school then needs to complete the form and print off all pages.
- You and your parent/ guardian should sign the form.
- Your school principal or deputy principal MUST sign AND stamp the form.

Meeting DARE's Educational Impact Criteria

In order to meet DARE's educational impact criteria, applicants must meet the correct combination of two of the following indicators of educational impact:

1. Intervention and Supports

- Have you received additional support in school due to the impact of your disability? OR
- Have you been granted exam accommodations for the Leaving Certificate?

2. Attendance and Disruption

- Have you missed a significant number of school days due to your disability?
 OR
- Have you missed a significant number of classes or been unable to complete full school days? This may be due to, for example, personal care needs, appointments for learning support, fatigue or your disability/ condition means that you need to take breaks from classes.

3. School Experience and Well-being

- Has your potential to participate in extra-curricular activity been constrained as a result of your disability/condition? **OR**
- Have you, at any stage during your time in second level, required and received support due to the emotional impact of your disability/ condition? **OR**
- Does it take a considerable amount of time for you to complete school work/ study due to the impact of your condition? **OR** Is the time you have to dedicate to school work/ study limited due to managing your disability/condition?

4. Learning and Exam Results

- If onset (or deterioration) of your disability/condition occurred while you were attending secondary school, has this impacted on your exam results? **OR**
- Has your disability caused you to experience additional challenges compared with your classmates in completing homework, studying for exams, participating in class or in accessing the curriculum? **OR**
- Do you attend a supported or specialised school e.g. School for the Deaf?

5. Other Educational Impact

• Is there another educational impact related to your disability that has not been covered under any of the previous sections above?

6. Specific Learning Difficulty Attainment Scores

• Do you have two literacy or two numeracy scores at or below the 10th percentile from testing carried out on or after 1 February 2019?

Applicants with a Specific Learning Difficulty must meet Indicator 6 plus one other indicator to meet the DARE Educational Impact criteria. All other applicants must meet any combination of two indicators from Indicators 1 to 5 to meet the DARE Educational Impact criteria.

You must submit an Educational Impact Statement (EIS) from your current post primary school

- If you are no longer attending school, you should submit an EIS from the most recent post primary school that you attended. EIS forms completed by a PLC or FET college will not be considered when determining DARE eligibility.
- If you have not attended your current school for your entire duration of post primary education AND the EIS from this school does not capture the educational impact of your disability/ condition, i.e. the school cannot provide sufficient information for you to be considered under two indicators or more, you should submit a second EIS from your previous school.

Important Instructions

- When your school prints the form, you and your parent/ guardian (if you are under 18 on 1 January 2021) should sign the form to indicate you are satisfied that the content is accurate and complete.
- The form MUST be signed by the school principal or deputy school principal and contain the school stamp.
- Applicants are not permitted to alter the responses on the EIS after it has been signed off by the principal/ deputy principal. During the DARE assessment process, where there is doubt over the authenticity of an EIS, DARE assessors may contact schools to verify the information submitted. Applicants found to have altered the EIS will be deemed ineligible.
- It is the responsibility of YOU the applicant to ensure that the Educational Impact Statement is posted to CAO to arrive by 15 March 2021.

Section C **Providing Evidence of Disability Documentation**



DARE requires you to submit evidence of your disability as part of your application

The Evidence of Disability Form 2021 can be downloaded from www.accesscollege.ie/dare and www.cao.ie.

Your evidence of disability documentation is used by DARE to establish whether or not you meet DARE's evidence of disability criteria and therefore overall DARE eligibility criteria. In addition, it is used by DARE colleges and universities to determine the kinds of supports you might need when you get to college. Your application will not be complete until you provide evidence of your disability by **15 March 2021**. If you would like to find out more information on DARE's eligibility criteria see pages 1-3 of this handbook or go to **www.accesscollege.ie**.

Getting your Evidence of Disability completed by the Appropriate Professional

When submitting your evidence of disability documentation, make sure:

- it has been completed and signed by the appropriate professional (a list of the appropriate professionals for each disability type is detailed on pages 18-19),
- the appropriate professional has filled in all parts of the form,
- the writing on the form is easy to read,
- there is a clear diagnosis of your disability. Documentation which only references an initial or probable, or previous diagnosis is not sufficient,
- it contains the stamp of the appropriate professional OR is on headed paper OR is accompanied by a business card.

Types of Acceptable Evidence of Disability

There are a number of ways for you to provide evidence of your disability:

- some applicants may submit a report which they already have,
- other applicants may need to get the Evidence of Disability Form 2021 completed by the appropriate professional,
- in addition, some evidence may be required to have been completed within a particular timeframe.

Please check the tables on pages 18-19 for information on the type(s) of acceptable evidence you can provide to complete your DARE application and for more information on the time limits of reports. If you are unsure about the evidence you need to supply, please make contact with a member of the DARE team.

Contact details are listed at the front of this handbook.

GP Verification

If you have an existing diagnosis but have difficulty accessing the appropriate professional to get confirmation of the existing diagnosis or an updated report, you may ask your general practitioner (GP) to complete the Section C Evidence of Disability form. However, the following applies:

- Your GP must have a clear diagnosis of your disability from one of the DARE appropriate specialists/ consultants listed. A copy of a document in which your diagnosis is confirmed must be included in your application when using this GP verification.
- This document must be signed and dated by the appropriate specialist/ consultant. If a time limit applies, the diagnosis or reconfirmation of diagnosis from the appropriate professional must have been made within that time limit.
- Your GP does not need to give you a copy of your entire file – a single document which confirms your diagnosis and is within the time limit (if one applies) is sufficient.

For the purposes of DARE, only diagnoses made by a specialist/consultant are acceptable. Diagnoses made by GPs alone will not be acceptable and will lead to you being deemed ineligible.

Important Instructions

If you submit an Existing Report make sure it:

- is completed and signed by the appropriate professional AND
- contains the same detail as requested on the Section C Evidence of Disability Form 2021 AND
- has been completed within the appropriate time limit AND
- contains the stamp of the appropriate professional OR is on headed paper OR is accompanied by a business card.

Guide to providing evidence of your disability

This is a guide to help you identify what supporting documents are required as part of your DARE application. If your type of disability does not appear in the list below, please go to the "Providing evidence of your disability" section on **www.accesscollege.ie** or contact a member of the DARE Team for guidance.

Type of Disability	Appropriate documentation	Type of professional	Required age of report
Attention Deficit Disorder (ADD)/ Attention Deficit Hyperactivity Disorder (ADHD)	Evidence of Disability Form 2021 OR Existing report.	Consultant Psychiatrist OR Psychologist OR Neurologist OR Paediatrician.	Must be less than three years old i.e. dated after 1 February 2018 .
Autistic Spectrum Disorder (including Asperger's Syndrome)	Evidence of Disability Form 2021 OR Existing report.	Consultant Psychiatrist OR Psychologist OR Neurologist OR Paediatrician.	No age limit.
Blind/ Vision Impaired	Evidence of Disability Form 2021 OR Existing report.	Ophthalmologist OR Ophthalmic Surgeon.	No age limit.
Deaf/ Hard of Hearing: Students may apply under ONE of the following categories: (A) Applicants who have an audiogram (B) Applicants who attend a School for the Deaf (C) Applicants with a Cochlear Implant.	 (A) Applicants who have an audiogram: Audiogram (B) Applicants who attend a School for the Deaf: Letter confirming attendance from Principal of School for the Deaf OR Evidence of Disability Form 2021. (C) Applicants with a Cochlear Implant: Existing report confirming cochlear implant OR Evidence of Disability Form 2021 (DARE does not accept reports from high street retailers). 	 (A) Applicants who have an audiogram: Diagnostic/ Clinical Audiologist registered with the Irish Academy of Audiologists (IAA) or HSE Audiologists (IAA) or HSE Audiologist (B) School for the Deaf: Principal of School for the Deaf (C) Applicants with a Cochlear Implant: Ear, Nose and Throat (ENT) Consultant OR Cochlear Implant Programme Coordinator 	No age limit.

Type of Disability	Appropriate documentation	Type of professional	Required age of report
Developmental Co- ordination Disorder (DCD) – Dyspraxia	Evidence of Disability Form 2021 OR Existing report.	Occupational Therapist OR Neurologist OR Physiotherapist OR Paediatrician.	No age limit.
Mental Health Condition	Evidence of Disability Form 2021 OR Existing report.	Consultant Psychiatrist on specialist register.	Must be less than three years old i.e. dated after 1 February 2018 .
Neurological Condition (including Brain Injury and Epilepsy)	Evidence of Disability Form 2021 OR Existing report.	Neurologist OR Other relevant Consultant.	No age limit.
Physical Disability	Evidence of Disability Form 2021 OR Existing report.	Orthopaedic Consultant OR Other relevant Consultant appropriate to the disability/ condition.	No age limit.
Significant On-going Illness	Evidence of Disability Form 2021 OR Existing report.	Relevant Consultant/ Specialist appropriate to the disability/ condition.	Must be less than three years old i.e. dated after 1 February 2018 .
Speech and Language Communication Disorder	Evidence of Disability Form 2021 OR Existing report.	Speech and Language Therapist.	No age limit.
Specific Learning Difficulty (including Dyslexia and Dyscalculia)	Psychological Assessment Report	Psychologist	No age limit.

*Important note for applicants with specific learning difficulties.

In addition to a Psychological Assessment Report of any age completed by a psychologist which clearly states a diagnosis of a specific learning difficulty (dyslexia/ dyscalculia), applicants with a specific learning difficulty MUST also have two literacy or two numeracy attainment scores at or below the 10th percentile (Standard Score of 81 or below) from testing carried out on or after **1 February 2019**.

These attainment scores can be from one (or a combination) of the following sources:

1) Scores from school-based attainment testing.

2) Scores from attainment tests carried out by a psychologist.

Attainment testing must have been carried out on or after 1 February 2019 and all applicants must submit an EIS completed by their school.

Some important things to remember

- Very often it can take a number of months to gather your Evidence of Disability documentation so start gathering it as soon as possible.
- All closing dates are strictly adhered to and late applications or late documentation will not be accepted.
- You are the applicant so it is your responsibility to make sure that you have completed your DARE application fully, accurately and on time. Your school is not responsible for your application form or for sending documentation on your behalf to the CAO.
- All of your disabilities can be assessed for eligibility under DARE so it is really important that you provide the correct Evidence of Disability documentation for all the disabilities that you tell us about.
- Any unsolicited correspondence from third parties (e.g. politicians, medical, clergy or academic staff) that attempts to canvass on your behalf will not be taken into account and will not be responded to.
- If you need advice or guidance around any aspects of your application, please contact a member of the DARE team (see page ii for contact details).

You need to check your email account regularly for important CAO notifications and reminders about the DARE application process.



Posting Documents to CAO

- Send your Educational Impact Statement and Evidence of Disability documentation to the CAO, Tower House, Eglinton Street, Galway by 15 March 2021.
- Please number each page and write your CAO application number, name and the date on the front of each page.
- Keep the originals of all documents and proof of postage.
- You can get a certificate of postage from An Post. There are four certificate of postage slips pre-printed on the back cover of the CAO Handbook.
- For confirmation that the documents you posted arrived safely in CAO, enclose a stamped, self-addressed postcard with your documentation.
- DARE will not contact you about missing, incomplete or incorrect documentation, so please ensure that you have supplied all documents requested by **15 March 2021**. Please contact a DARE advisor if you have any questions in advance of submitting your documentation.

Next Steps in the Application Process

What happens next?

Once you have provided your Evidence of Disability documentation and Educational Impact Statement, your application will be assessed and the outcome of your application determined. The outcome of your application, i.e. if you are eligible or ineligible for DARE, is established by seeing whether or not you meet DARE's eligibility criteria. To find out more about the DARE criteria which applies to your disability see **www.accesscollege.ie/dare**.

How is my application assessed?

To be eligible for DARE, your disability must have had a negative impact on your second level education.

Your application will be assessed for two things:

- That you have provided the appropriate Evidence of Disability documentation and that it meets the DARE criteria.
- That you have provided the Educational Impact Statement and that it meets the DARE criteria, i.e. that you meet the correct combination of educational impact indicators.

The criteria used for assessing the Evidence of Disability documentation were developed by DARE's Disability Advisory Boards, which include college professionals, consultants and specialists in each field of disability, representatives from professional and regulatory bodies and representatives from expert organisations.

The criteria used for assessing the educational impact of disability were developed by the DARE Educational Impact Advisory Board, which includes college professionals, an educational psychologist, occupational therapists, guidance counsellors, learning support teachers and a deputy principal.

What happens if I am eligible for DARE?

- You can compete for one of the reduced points places on offer in the colleges and universities taking part in DARE.
- All DARE course offers are made by the CAO.

- You must meet the minimum entry and course requirements to be considered for one of the reduced points places.
- Details of places available and minimum course entry requirements can be found on **www.accesscollege.ie**.

What happens if I am ineligible for DARE?

- You will be informed why your application was ineligible.
- You can still get into college if you meet the entry requirements for the course of your choice.
- You can still avail of a variety of academic, personal and social supports while studying at third level.

I am ineligible – can I have my application reviewed?

DARE uses a Review and Appeals process to make sure that all DARE applicants are treated fairly and the assessment procedures have been applied consistently.

Further information on the Review and Appeals process is available at: www.accesscollege.ie/dare/making-an-application/dare-review-and-appeals/

The DARE team (contact details on page ii)

All participating colleges have a staff member who can advise you on how to apply to DARE. If you wish to speak to someone about your DARE application, contact any member of the DARE team. DARE also organises Application Information Days each year. Application Information Days provide an opportunity for you and/ or your parent(s)/guardian(s) to meet with a member of the DARE team to discuss your application. Further information on the 2021 Application Information Day will be published on accesscollege.ie.

FAQs

You don't have to be eligible for DARE to get support in college. All students with a verified disability, regardless of whether they come through DARE or not, can avail of a variety of academic, personal and social supports while studying at third level. Further information on the support available in college can be found at **www.accesscollege.ie**.

DARE Terms and Conditions of Application

To apply to DARE you must agree to the DARE Terms and Conditions below:

By ticking yes, I confirm that I have read and I accept the terms and conditions as outlined. I consent to the use of my data as detailed in the Terms and Conditions.

- 1. I have read, understood and will comply with the rules and requirements of application as detailed in the DARE Application Handbook.
- 2. I understand that it is my responsibility (and not that of my parents, guardians, teachers, or anyone else) to ensure that all parts of my DARE application (i.e. Sections A, B and C) are submitted in a complete and accurate manner, within the DARE deadlines. Failure to do so will negatively affect the outcome of my DARE application.
- 3. I understand that:
 - a. information provided on my DARE application form by 1 March 2021,
 - b. documentation received by the CAO by 15 March 2021 and, where relevant,
 - c. any further additional documentation requested by DARE received within the specified deadline,
 - d. and any further information considered relevant by DARE, will be considered when determining the outcome of my DARE application.
- 4. Neither the CAO nor the participating DARE higher education institutions will accept any responsibility for any loss or hardship arising as a result of an applicant's failure to supply correct and complete information at the appropriate time.
- 5. I understand that all information supplied as part of my DARE application may be subject to verification or clarification, and that DARE can request additional documentation from me in relation to any aspect of my application. Failure to supply additional documentation within the specified deadlines will result in my ineligibility for DARE.
- I understand that DARE can request that I attend for assessment by an independent professional (or where required, by a number of independent professionals), to be nominated

by DARE as part of DARE's consideration of my application, and that:

- a. DARE will cover the cost of this assessment and any reasonable costs that I may incur in attending. The determination of such reasonable costs will rest with DARE.
- b. Failure to attend testing within the specified deadlines will result in my ineligibility for DARE.
- 7. I understand that, if I accept a DARE place, a condition of acceptance is that I must register with the Disability Service of the participating higher education institution which I am admitted to, and agree on a schedule of meetings with that service. I accept that failure to register or attend scheduled meetings with the Disability Service without prior permission from the service, could result in my reduced points DARE place being withdrawn.
- 8. Where I am found to have made false declarations, or it is found that anyone else has made false declarations as part of my DARE application, I understand that I will be ineligible for DARE. I also understand that the participating DARE higher education institutions reserve the right not to consider my application, and/or to cancel any offers of places in cases where it is found, during or post-admission to higher education, that false or misleading information was supplied in my DARE application.
- 9. I understand that data contained in my DARE application will be used for research and analysis purposes by participating HEIs, agents acting on behalf of the HEIs or the CAO, but that this data will be anonymised and none of my personal data will be identifiable should it be published.
- 10. I certify that all information I have supplied in my DARE application is accurate and true.

Other Useful Resources

Disability Access Map



Students with disabilities and specific learning difficulties – follow your route to college with the Disability Access Map! This interactive, online tool will allow you to track your path to college step by step and give you lots of great information and advice about the college application procedures, what you need to do to prepare for college life, how to get supports in college and how to approach your first semester. See www.ahead.ie/accessmap for details.

Better Options

Supported by DAWN and AHEAD, Better Options is a one-day event for students with disabilities thinking of going to college. Universities, Institutes of Technology and Colleges of Further Education will provide information on courses and will be on hand to discuss supports in third level. Better Options will take place at a Dublin location in November 2020. See **www.ahead.ie/betteroptions** for details.

Student Universal Support Ireland (SUSI)

For detailed information on financial support and student grants when going to third level, log on to www.susi.ie.

- Use the Grant Eligibility Reckoner to indicate if you meet SUSI's criteria to receive student grant funding.
- Apply early and return the requested documentation as soon as possible.
- Tick the SUSI option on your CAO application to share your college course details with SUSI.

Information on other types of assistance available to students studying in third level is available at **www.studentfinance.ie**

Language waivers

Applying to DARE and applying for a language waiver are two separate processes. Therefore, DARE applicants who require a language waiver need to apply to the relevant bodies. See **www.accesscollege.ie/dare/help/** for more details.

Fitness to practice

Students on most professional health/ teaching courses are required to complete a medical declaration form confirming they do not have a disability/ significant ongoing illness that may delay or prevent them starting or completing the professional programme.

Further information is available on www.accesscollege.ie/dare/help/



Key Dates

From November gather supporting documents early

- Complete the Educational Impact Statement with your school.
- Check that your Evidence of Disability documentation has been completed by the appropriate medical/ educational professional:
 - within the last 3 years if applicable. (See pages 18-19 for age limits of reports.)
 - is signed AND stamped OR on headed paper OR accompanied by a business card.
- Applicants with an SLD, submit a full psychological assessment report of any age AND attainment scores dated after **1 February 2019**.

By 1 February 2021 at 17:15 apply to CAO. Go to www.cao.ie and click Apply.

By 1 March 2021 at 17:15. Complete Online Supplementary Information Form

- Answer YES to Question 1 "Do you want to be considered for the Disability Access Route to Education" on the Supplementary Information Form (SIF) by 17:15 on 1 March 2021.
- If you are applying to carry your DARE eligibility forward from 2020 to 2021, provide your 2020 CAO application number under Q1 (b) (see page 9) and click Apply.
- Save and submit your application.

By 15 March 2021 at 17:15 post your supporting documents to CAO.

- Please number each page and write your CAO application number, name and the date on the front of all documents submitted to CAO.
- Keep the originals of all documents and proof of postage.
- DARE will not contact you about missing, incomplete or incorrect documentation, so please ensure that you have supplied all documents requested by **15 March 2021** at 17:15. Please contact a DARE advisor if you have any questions in advance of submitting your documentation.

CAO Helpdesk

You can contact the CAO Helpdesk with questions on completing a DARE application. The simplest way to contact the CAO is by clicking on the 'Contact Us' button at **www.cao.ie**. Alternatively, you can call the helpdesk at **091 – 509 800**.

DARE will only discuss details of your application with you or your parent(s)/guardian(s).

Your Notes

DARE and HEAR Application Information Days

Saturday **9 January** 2021 10am – 2pm

> Application **Information Days** will take place online for 2021. Further information on **DARE HEAR** application days 2021 will be published on accesscollege.ie









Send your supporting documents to

CAO, Tower House, Eglinton Street, Galway

by 15 March 2021

